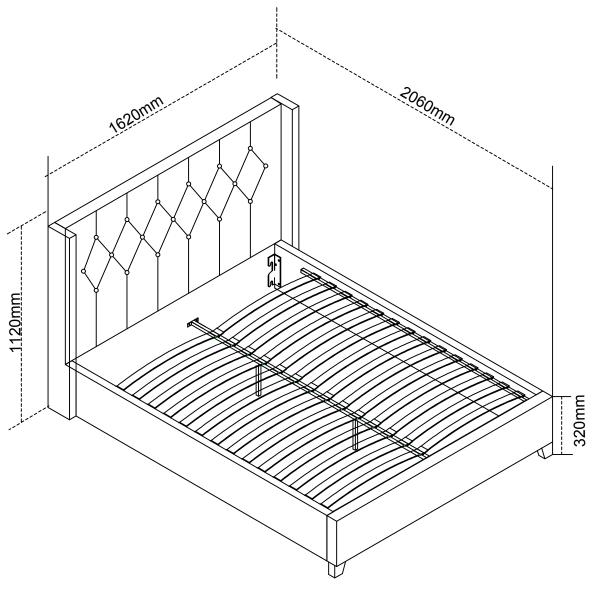

## **ASSEMBLY INSTRUCTION**

CANO DOUBLE BED ITEM CODE: 81959



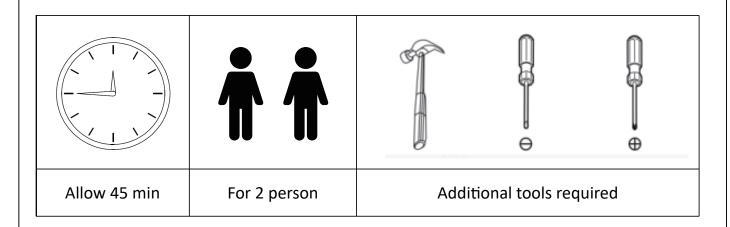


Imported by JWA Furniture Pty Ltd, Qld, Brisbane Australia. For any assistance with assembly or for missing parts please refer to your receipt

### PRE-ASSEMBLY PREPARATION

### Before you start:

- 1. Choose a clean, level, spacious assembly area. Avoid hard surfaces that may damage the product
- 2. Take care when lifting. Product should be assembled as near as possible to the point of use
- 3. Ensure that you have all required contents for complete assembly
- 4. Always read the assembly instructions carefully before beginning assembly.
- 5. Keep all hardware parts and packaging out of reach of small children.
- 6. Do not over tighten the screws and bolts as this may damage the threads

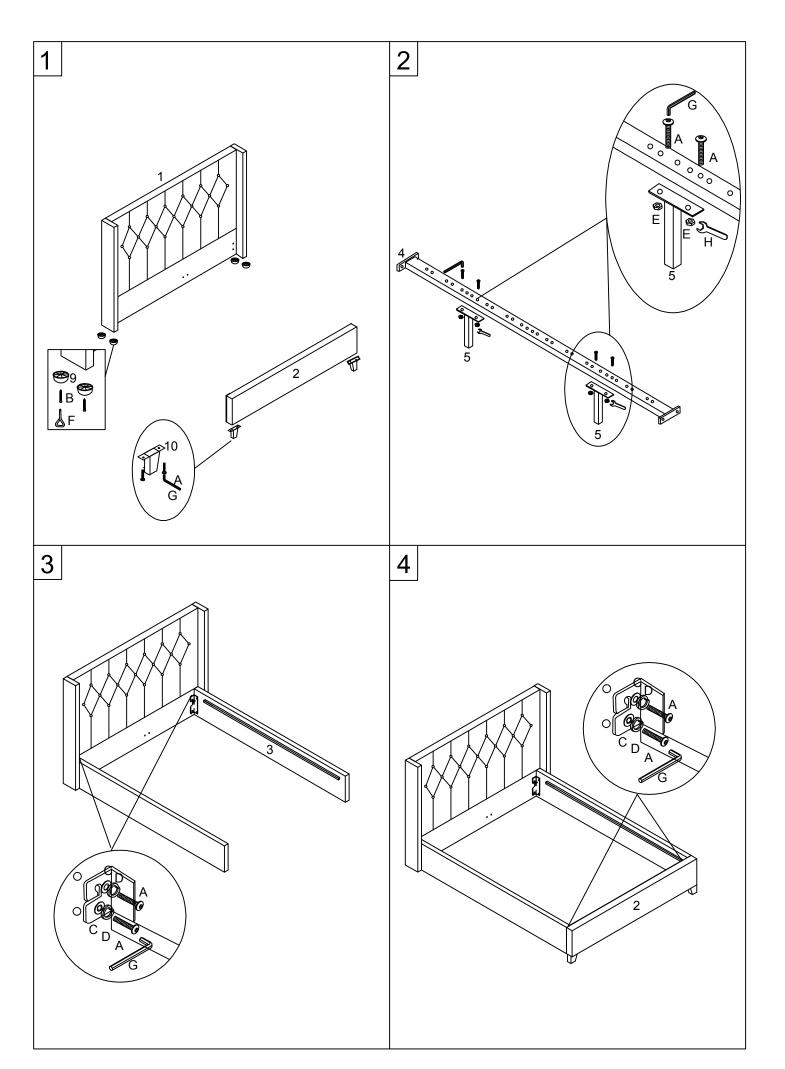


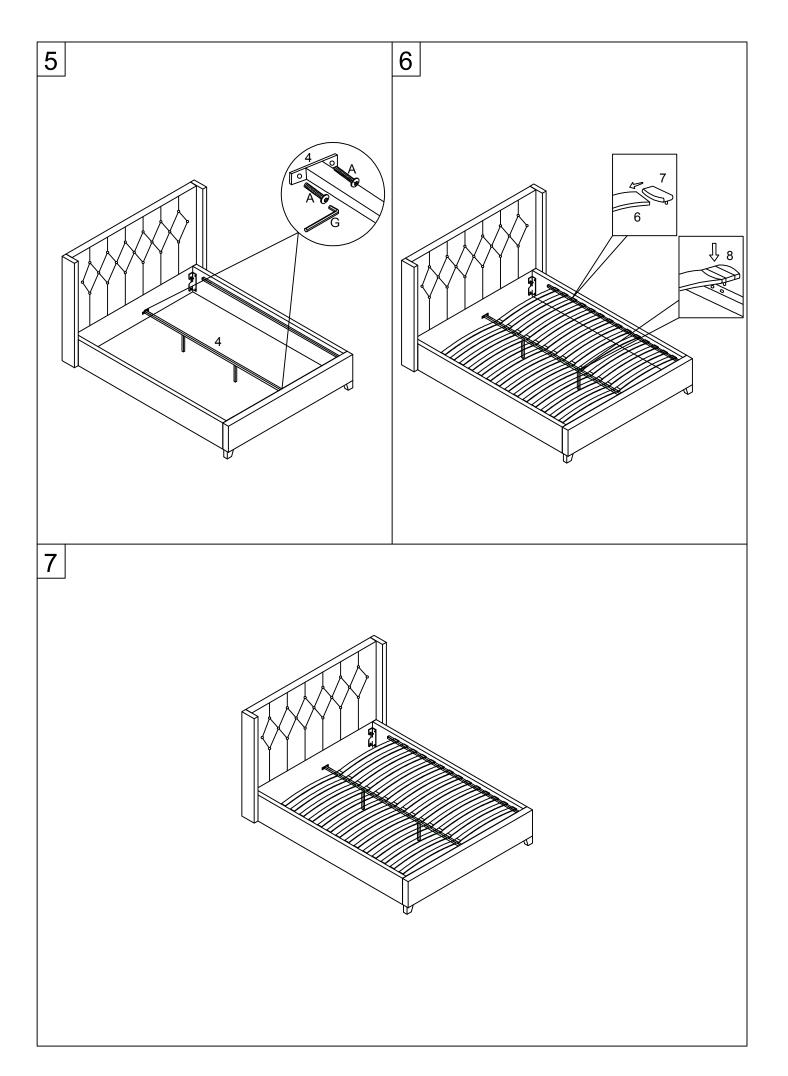
# PART LIST

1.Headboard 1pc	2.Footboard 1pc	3.Side Rail*2pcs
4.Metal Bar 1pc	5.Support Leg *2pcs	6.Slats*28pcs
<u></u>		
7.Single Plastic Cap*28pcs	8.Double Plastic Cap*14pcs	9.Leg*4pcs
10.Leg*2pcs		

# HARDWARE LIST

(A)Bolt M8*35mm*20pcs	(B)TAPPING SCREW M4*40mm*4pcs	(C)Flat Washer *8pcs
	<b>Eminimum</b>	
(D)Spring Washer*8pcs	(E)Nut M8*4pcs	(F) *1pc
(G)Allen Key M5*1pc	(H)Spanner *1pc	





Product Name: CANO DOUBLE BEDItem

Code: 81959

### **PRODUCT CARE**

#### **REGULAR CARE:**

- Protect from direct sunlight
- Vacuum regularly using low suction
- Rotate reversible cushions regularly
- Avoid exposure to new clothing, cushions or throws as this may lead to dye transfer and permanent staining

#### **CLEANING:**

- Do not remove cushion covers for separate cleaning even though they may have zippers
- Do not wash, Do not dry clean, Do not shampoo clean
- Clean only with hot water extraction machine. Professional cleaning recommended
- Do not use dishwashing liquid or laundry detergent. Use only upholstery detergents
- Do not wet filling
- Dry in shade away from direct heat and sunlight
- Allow to dry thoroughly before re-use

### **SPOT CLEANING:**

- Do not rub
- Do not spot clean with any solvent
- Treat spills and stains as soon as possible
- Gently scrape off any soil or blot any liquid from the surface of the fabric before applying cleaner
- Apply proprietary cleaning agents strictly according to instructions to remove the residue of the spill
- Do not saturate the fabric or interior with water or other cleaning liquids

#### **WARNING:**

- Apply only water-based soil resist (fabric protection) treatments. Do not use aerosol products
- \* PILLING IS NOT A FABRIC DEFECT OR FAULT AND IS NOT COVERED BY WARRANTY
- \* PILLING IS A NORMAL OCCURRENCE CAUSED BY WEAR AND TEAR AND DOES NOT AFFECT THE DURABILITY OR FUNCTIONALITY OF THE FABRIC AND IS EASILY REMOVED

Made In: China Imported By: JWA Furniture Pty Ltd

Brisbane, Qld, Australia

Item Code: 81959

Product Name: CANO DOUBLE BED